УДК 54-126:661.834:544.623

Структура і властивості The ion-conducting composites based on the aliphatic and aromatic epoxy oligomers and the lithium perchlorate salt

L.K. Matkovska^{1,2}, M.V. Iurzhenko², Ye.P. Mamunya², O.K. Matkovska², G. Boiteux¹, E.V. Lebedev²

¹Universite de Lyon, Universite Lyon 1, Ingenierie des Materiaux Polymeres UMR CNRS 5223, 15 Boulevard A. Latarjet, Villeurbanne Cedex, 69 622 France ²Institute of Macromolecular Chemistry NAS of Ukraine 48, Kharkivs'ke shose, Kyiv, 02160, Ukraine

The purpose of this study was investigation of the polymer composites based on the aliphatic epoxy oligomer – diglycidyl ether of polyethylene glycol DEG-1, aromatic diane-epoxy resin DER-331 and different content of the perchlorate lithium salt. Structure and properties of composites were characterized by means of the wide angle X-ray scattering (WAXS), the thermogravimetric analysis (TGA), the differential scanning calorimetry (DSC) and the broadband dielectric spectroscopy (BDS). The results show that the synthesized composites based on the aliphatic and aromatic oligomers in the presence of lithium perchlorate salt are amorphous with the ionic conductivity ~ 4'H10⁻⁴ S/cm at 200 °C. An increase of the glass transition temperature of the synthesized composites has been observed with increasing of the salt concentration that indicates the influence of lithium perchlorate on the molecular structure of composites.

Keywords: aliphatic and aromatic oligomers, lithium perchlorate salt, structure, ion-conductivity.

Introduction.

Up to nowadays broad efforts have been devoted to multifunctional materials [1] with a reduced cost, increased performance and lifetime, which are needed for electric vehicles and stationary energy storage systems [2]. Solid state batteries use solid electrolytes to overcome the safety issues, such as a risk of leakage, volatilization and flammability of liquid electrolytes [3-10]. Furthermore, solid polymer electrolytes (SPE) show excellent electrochemical stability and favorable mechanical characteristics, and can perform over a wide temperature window [11], high energy density as well as memory effect [12], avoid an internal shorting [5], and also a reduction of the net weight and volume of a battery [3, 10]. In addition, flexibility of SPE provides production of the flexible batteries for emerging applications, such as wearable electronic devices and flexible sensors [6]. An electrolyte is a key for the performance of a battery [2] and plays a critical role in providing high ionic conductivity and transferring mechanical loads [13]. Except the usual research approaches of polymer matrix, the investigations of the ionic conductivity and dielectric properties are also used for the development of electrolytes [1].

Thermosetting polymers such as epoxy resins are materials for extensive use in the aerospace industry, automobile and marine applications, in microelectronics and food-packaging industries [14–16]. Properties of epoxy resins depend on specific combination of the used type of epoxy resins and curing agents [17]. Epoxy resins are important thermoset materials due to their excellent thermomechanical, barrier, chemical and electrical properties, low shrinkage upon cure and outstanding adhesion to various substrates [15, 16, 18–20]. They are highly used as matrix in conducting polymer composites [19]. Versatility is one of the strong features of epoxy polymers [15].

Diane-epoxy resin has been studied and extensively used in industry, however, it was usually brittle, easy peeling and with poor impact resistance [21]. These characteristics decreased the value and scope of their application. Molecular structure of epoxy resin can be easily modified for various applications considering its versatile properties [22]. There are many approaches to improve characteristics of diane-epoxy resin, such as modification by vegetable oils, adding the plasticizers [21], elastomers [16] etc. Polymer blending technique is a quick and economic alternative, which has been widely used for obtaining materials with optimized properties and potentially can offer easy control of physical properties by compositional change for a wide variety of application prospects [5, 23]. Adding a more flexible aliphatic epoxy oligomer while mixing allows changing of thermal and mechanical properties. Copolymers, which have similar functional epoxy groups, enable formation a cross-linked network (even semi-IPN) due to the similar reaction with the diamine curing agent [24].

Code	Oligomer name	Oligomer structure	Ratio, %
DEG-1	The diglycidyl ether of polyethylene glycol	сң <u>-</u> сн-сн ₂ -о-(-сн ₂ -сн ₂ -о-) _л -сн ₂ -сң-сн ₂ -сн ₂ -с	67,5
DER-331	The aromatic-diane- epoxy resin		22,5
PEPA	Polyethylene polyamine	H ₂ N(CH ₂ CH ₂ NH) _n H	10,0

Table 1. The chemical structure and the ratios (%) of matrix components

A great diversity of solid polymer electrolytes has been developed by different combinations of salts and host polymer matrixes [1]. Doping with lithium salts is an important criterion to realize the final application of SPE [5], owing the specific properties of the lithium ion (e.g., its small size) in consequence of the easier migration of Li⁺ [25].

Thus, the aim of the research is investigation of thermal and electrical properties of the cross-linked amorphous polymer electrolyte based on the mixture of aliphatic (diglycidyl ether of polyethylene glycol) and aromatic (diane-epoxy resin DER-331) oligomers in ratio 67,5 % and 22,5 % respectively, which have similar functional epoxy groups (table 1), in the presence of the lithium perchlorate salt.

Experimental.

The diglycidyl ether of polyethylene glycol DEG-1 (Macromer, Vladimir, Russia, 26,1 % epoxy group), aromatic diane-epoxy resin DER-331 (DOW Chemical Company, Germany, 23,6 % epoxy group) and salt of lithium perchlorate (LiClO,, Sigma-Aldrich, USA) were used for synthesis of ion-conductive epoxy polymer composites. Lithium perchlorate salt and DEG-1 were previously predried in vacuum at 80 °C during 8 h. After drying, LiClO₄ was dissolved in oligomer DEG-1 by heating on a sand bath and DER-331 was added. Solutions of DEG-1/DER-331/LiClO₄ were prepared with salt content from 0 to 30 phr (parts per hundred) on 100 parts of polymer matrix. Polyethylene polyamine (PEPA, Chimia, Kharkov, Ukraine) hardener was used as a curing agent. The chemical structure and the ratios (%) of matrix components (aliphatic DEG-1, aromatic DER-331 oligomers and PEPA) are shown in Table 1.

The structural organization and features of macromolecular ordering of the synthesized composites were investigated by wide-angle X-ray scattering (WAXS) using the X-ray diffractometer DRON-4.07. The X-ray optical scheme was performed using Debye-Scherrer method by passing the primary beam through the polymer sample using Cu K α emission ($\lambda = 1,54$ Å) that was made monochromatic using Ni filter. The X-ray tube BSV27Cu (U=30kV, I=30 mA) was used as a source of characteristic X-ray irradiation. The investigations were carried out by automatic step scanning in the range of scattering angles (2 θ) from 2,6 to 40,0° and the exposure time was 5 s. Thermogravimetrical analysis (TGA) was carried out in order to examine thermal stability of the composites. TGA was performed using thermogravimetric analyzer TA Instruments TGA Q50 in the temperature range from +25 to +700 °C with the linear heating rate of 20 °C/min in helium atmosphere. Research scattering is 0,01%.

The thermal characteristics were studied by differential scanning calorimetry (DSC) at TA Instruments DSC Q2000 in the temperature range from "70 to +200 °C with the heating rate of 10 °C/min.

The dielectric characteristics of the synthesized composites were investigated by the broadband dielectric analyzer 'Novocontrol Alpha' with Novocontrol Quatro Cryosystem in the frequency range from 10^{11} to 10^{7} Hz and the temperature range from -60 to +200 °C. All experiments were carried out upon heating up to +200 °C and cooling to -60 °C at 2 C/min under controlled nitrogen flow. The voltage applied to a sample was equal to 0,5 V. The test samples had 30 mm in diameter and a thickness of 0,5 mm and were previously coated by aluminum layer (serving as electrodes) under vacuum. The obtained data was analyzed using the software 'Novocontrol WinDeta 3.8'. **Results and discussion.**

The wide-angle X-ray diffraction patterns of pure LiC- IO_4 and the polymer composite with 30 phr of LiClO₄ are shown in Figure 1. The WAXS of LiClO₄ (curve *I*) has a

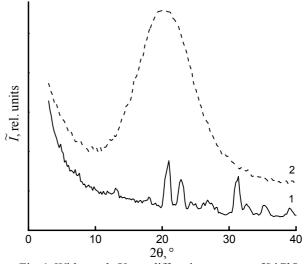


Fig. 1. Wide-angle X-ray diffraction patterns of LiClO_4 (1) and the composite with 30 phr of $\text{LiClO}_4(2)$

Table 2. The Bragg distance between the molecular segments

Sample	$2\theta_m$, degrees	d, Å	
LiClO ₄ (pure)	20,0	4,44	
DEG-1 /DER-331/	20,6	3.92	
LiClO ₄ (30 phr)	20,0	5,92	

maximum at $2\Theta_m = 20,0^\circ$ indicating the high extent of crystallinity of the ionic salt. Whereas, DEG-1/DER-331 matrix with 30 phr of LiClO₄ (curve 2) is amorphous in contrast to the pure salt. Amorphous state of the salt in the composite can be achieved by interactions between the salt and the matrix. Similar effect was found in polymer system based on polyacrylonitrile where polymer is active in a salt solution and, hence, suppresses the precipitation process of a salt [26].

The epoxy oligomers DEG-1 and DER-331, which were cured by PEPA, are characterized by short-range ordering in a space translation of molecular fragments of their cross-site links. This is confirmed by the presence of one diffraction peak (calculated from the angular half-width) of the diffusion type (amorphous halo), in which the angular position $(2\theta_m)$ is about 20,6°. The average value of the period (*d*) of a short-range molecular ordering of DEG-1 and DER-331 internodal molecular segments in a polymer volume can be calculated using Bragg equation:

$$d = \lambda (2\sin\theta_m)^{-1}$$
,

where: λ is the wavelength of the characteristic X-ray emission ($\lambda = 1,54$ Å for Cu K α emission) and it equals to 3,92 E.

This indicates a tendency to decrease the Bragg distance between the molecular segments (Table 2).

The results of the thermogravimetric analysis are given in Fig. 2. From these results, it can be see that LiClO_4 slightly influences on the thermal stability of the epoxy composite doing it less thermostable. A similar trend of slight shift towards the lower temperature was observed on the weight loss curve with adding the LiNO₃ salt to the

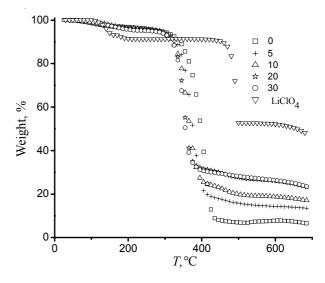
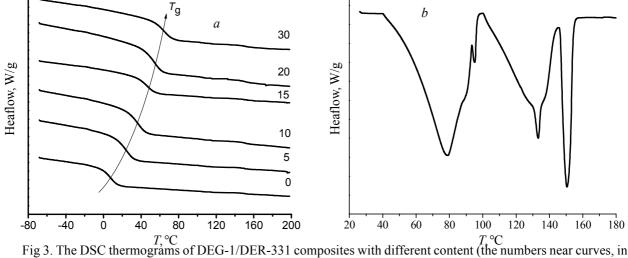


Fig 2. The TGA of pure $LiClO_4$ and DEG-1/DER-331 composites with different content of $LiClO_4$ (in phr)

PEO/PVP blend [5]. The weight loss of the composites is negligible up to 200 °C and, probably, it is related to the loss of moisture, and this, in turn, suggests the suitability of composites to operate at elevated temperatures.

The DSC thermograms at the second heating are presented in Fig. 3. In the plot of DEG-1/DER-331 with different content of LiClO₄ a glass transition is only present, thus the composites are amorphous (Fig. 3*a*). Salt of lithium perchlorate (Fig. 3*b*) has endothermic peaks at 79, 95, 133 and 150 °C, which correspond to different melting of its crystalline structure. The introduction of LiClO₄ from 0 to 30 phr content into the DEG-1/DER-331 composites leads to a significant increase of their glass transition temperature T_g from 7 to 65 °C. Some polymer electrolytes reported in literature showed similar trend with adding the lithium salt [7–9]. At the same time, according to [26], in the poly(acrylonitrile-co-butyl acrylate) - LiTFSI systems the T_g is lowered with the increased salt content:



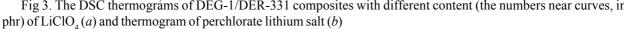


Table 5.	Dependences of the glass transition
temperatures of	f the DEG-1/DER-331 composites on LiClO ₄
content	
14.1.5.550	

Matrix DEG-	Content LiClO ₄ , phr					
1/DER-331	0	5	10	15	20	30
$T_{\rm g}, ^{\circ}{\rm C}$	6,5	24,5	37,2	46,5	54,4	64,7

from +48 °C for pure copolymer to -44 °C for the electrolyte containing 95 wt.% of the salt. That can be a result of different strength of interactions between polymer matrices and salts with no stiffening of chains due to physical crosslinking that occurs because the solution of salt acts as a plasticizer.

In our case, the increase of T_g as well as absence of LiClO₄ melting peaks on the DSC thermograms of the composites can be explained by the formation of coordination complexes, which were investigated in detail in our previous work [27] for the composites DEG-1/PEPA with different content of LiClO₄. The T_g of the DEG-1/DER-331 compositions depending on LiClO₄ content have been determined from the DSC curves (Table 3).

Ionic conductivity of materials depends on the concentration of conducting species and their mobility [5]. It is also known that temperature is one of important factors for the ion mobility [12]. Fig. 4 shows the isothermal spectra of the real part of the conductivity (σ) for different concentrations of LiClO₄ salt in the synthesized composites in the temperature range from "60 to 200 °C in order to study the conducting features of the polymer electrolyte.

As one can see, the conductivity does not vary linearly with the increasing lithium salt concentration, the plateau of conductivity appears in defined frequency region and can be associated with dc conductivity. The maximum value observed for the composites with 10 phr of LiClO₄ equals to 4,1·10⁻⁴ S/cm. In [5, 28] the ionic conductivity of polymer systems increases up to optimal concentration, but the further increase of the salt content

Table 4. The level of conductivity of the synthesized composites depending on the LiClO₄ content

Conductivity σdc ,	Content LiClO ₄ , phr			
S/cm	0	10	30	
60 °C	$3,4\cdot 10^{-8}$	$1,6.10^{-8}$	$1,3.10^{-8}$	
100 °C	$7,0.10^{-7}$	$2,5 \cdot 10^{-6}$	$2,2 \cdot 10^{-6}$	
200 °C	1,8.10-5	$4,0.10^{-4}$	$4,1.10^{-4}$	

leads to decrease of ionic conductivity level. That is because of a consequence formation of ion pairs and ion aggregates, which cause constrains to ionic and polymeric segmental mobility [5].

Fig. 4 demonstrates the heightened value of the ionic conductivity with the temperature increasing. This is mainly related with the increased ionic mobility and the concentration of charge carrier [5]. The higher Li⁺ ion concentration and the segmental mobility of the polymer chains above T_g contribute to the high ionic conductivity at the elevated temperature. The level of conductivity of the synthesized composites depending on the LiClO₄ content is shown in the Table 4.

Conclusions.

The WAXS and DSC methods proved the amorphous structure of the synthesized composites. The synthesis of epoxy composites in the presence of lithium perchlorate salt made possible to obtain an ion-conductive polymeric material with a level of ionic conductivity $\sim 10^{-4}$ S/cm at the elevated temperature 200 °C. According to the results of TGA the weight loss in this temperature range is negligible.

Acknowledgments.

This work was supported by the project "Creation of new electroactive polymer composites with hybrid nanofillers based on synergism concept" carrying out in the frame of Target complex programme of fundamental investigations of NASU "Fundamental problems of creation of new nanomaterials and nanotechnologies".

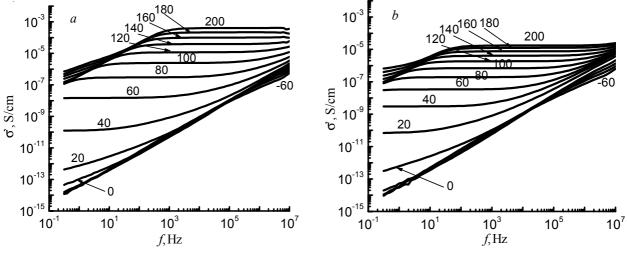


Fig. 4 Real part of complex conductivity spectra at different temperatures of the pure DEG-1/DER-331 composite (*a*) and the composite with 10 phr of lithium salt (*b*). The values of temperature are shown near curves

Matkovska L. acknowledges the financial support of the French Ministry of Foreign Affairs, Eiffel grant № 870734L.

References

1. Jin F.-L., Li X., Park S.-J. Synthesis and application of epoxy resins: A review. J. Ind. Eng. Chem., 2015, **29**: 1–11. 2. Hung D. P., Hiep N. A., Phuc Study M. V. on uvcrosslinking process of diane-epoxy resin/ poly(tetrahydrofurane) divinyl ether system. J. Sci. Technol., 2016, **54**(2): 249–257.

3. *Silva A. A., Livi S., Netto D. B., Soares B. G., Duchet J., Gŭrard J.-F.* New epoxy systems based on ionic liquid. Polym., 2013, **54**: 2123–2129.

4. *Kumar S., Samal S.K., Mohanty S., Nayak S.K.* Study of curing kinetics of anhydride cured petroleum-based (DGEBA) epoxy resin and renewable resource based epoxidized soybean oil (ESO) systems catalyzed by 2-methylimidazole. Thermochim. Acta, 2017, **654**: 112–120. 5. *Rocco A. M., Fonseca C. P., Loureiro F. A. M., Pereira R. P.* A polymeric solid electrolyte based on a poly(ethylene oxide)/ poly(bisphenol A-co-epichlorohydrin) blend with LiClO₄. Solid State Ionics, 2004, **166**: 115–126.

6. *Markus A. Downey, Lawrence T. Drzal* Toughening of aromatic epoxy via aliphatic epoxy copolymers. Polym., 2014, **55**(26): 6658–6663.

7. Johnston K., Pavuluri S.K., Leonard M.T., Desmulliez M.P.Y., Arrighi V. Microwave and thermal curing of an epoxy resin for microelectronic applications Thermochim. Acta, 2015, **616**: 100–109.

8. Boumedienne N., Faska Y., Maaroufi A., Pinto G., Vicente L., Benavente R. Thermo-structural analysis and electrical conductivity behavior of epoxy/metals composites. J. Phys. Chem. Solids, 2017, **104**: 185–191.

9. *Fache M., Montŭrŭmal C., Boutevin B., Caillol S.* Amine hardeners and epoxy cross-linker from aromatic renewable resources. Eur. Polym. J., 2015, **73**: 344–362.

10. *Chen B., Xu Q., Huang Zh., Zhao Ya., Chen Sh., Xu X.* One-pot preparation of new copolymer electrolytes with tunable network structure for all-solid-state lithium battery. J. Power Sources, 2016, **331**: 322–331.

11. *Aurbach D., Zinigrad E., Cohen Ya., Teller H.* A short review of failure mechanisms of lithium metal and lithiated graphite anodes in liquid electrolyte solutions. Solid State Ionics, 2002, **148**: 405–416.

12. Poornima Vijayan P., Debora Puglia, Mariam Ali S.A. Al-Maadeed, Jose. M. Kenny, Sabu Thomas Elastomer/ thermoplastic modified epoxy nanocomposites: The hybrid effect of 'micro' and 'nano' scale. Mater. Sci. Eng., R, 2017, **116**: 1–29.

13. *Romo-Uribe A., Santiago-Santiago K., Reyes-Mayer A., Aguilar-Franco M.* Functional PDMS enhanced strain at fracture and toughness of DGEBA epoxy resin. Eur. Polym. J., 2017, **89**: 101–118.

14. Feng Q., Yang J., Yu Ya., Tian F., Zhang B., Feng M., Wang Sh. The ionic conductivity, mechanical performance

and morphology of twophase structural electrolytes based on polyethylene glycol, epoxy resin and nano-silica. Mater. Sci. Eng., B, 2017, **219**: 37–44.

15. *Kim J. G., Son B., Mukherjee S., Schuppert N., Bates A., Kwon O., Choi M. J., Chung H. Y., Park S.* A review of lithium and non-lithium based solid state batteries. J. Power Sources, 2015, **282**: 299–322.

16. Amereller M., Schedlbauer T., Moosbauer D., Schreiner C., Stock C., Wudy F., Zugmann S., Hammer H., Maurer A., Gschwind R.M., Wiemhufer H.-D., Winter M., Gores H.J. Electrolytes for lithium and lithium ion batteries: From synthesis of novel lithium borates and ionic liquids to development of novel measurement methods. Prog. Solid State Chem., 2014, **42**: 39–56.

17. Yu Ya., Zhang B., Wang Y., Qi G., Tian F., Yang J., Wang Sh. Co-continuous structural electrolytes based on ionic liquid, epoxy resin and organoclay: Effects of organoclay content. Mater. Des., 2016, **104**: 126–133.

18. *Wu F., Chen N., Chen R., Wang L., Li L.* Organically modified silica-supported ionogels electrolyte for high temperature lithium-ion batteries. Nano Energy, 2017, **31**: 9–18.

19. Jinisha B, Anilkumar KM, Manoj M, Pradeep V.S, Jayalekshmi S Development of a novel type of solid polymer electrolyte for solid state lithium battery applications based on lithium enriched poly (ethylene oxide) (PEO)/poly (vinyl pyrrolidone) (PVP) blend polymer. Electrochim. Acta, 2017, **235**: 210–222.

20. Lv P., Yang J., Liu G., Liu H., Li S., Tang Ch., Mei J., Li Yu., Hui D. Flexible solid electrolyte based on UV cured polyurethane acrylate/succinonitrile-lithium salt composite compatibilized by tetrahydrofuran. Composites Part B, 2017, **120**: 35–41.

21. *He W., Cui Z., Liu X., Cui Ya., Chai J., Zhou X., Liu Zh., Cui G.* Carbonate-linked poly(ethylene oxide) polymer electrolytes towards high performance solid state lithium batteries. Electrochim. Acta, 2017, **225**: 151–159.

22. *Thayumanasundaram S., Rangasamy V. Sh., Seo J. W., Locquet J.-P.* Electrochemical performance of polymer electrolytes based on Poly(vinyl alcohol)/Poly(acrylic acid) blend and Pyrrolidinium ionic liquid for lithium rechargeable batteries. Electrochim. Acta, 2017, **240**: 371–378.

23. *Polu A. R., Rhee H.-W.* Ionic liquid doped PEO-based solid polymer electrolytes for lithium-ion polymer batteries. Int. J. Hydrogen Energy, 2017, **42**(10): 7212–7219.

24. Jasicska A.K., Marzantowicz M., Dygas J.R., Krok F., Florjacczyk Z., Tomaszewska A., Zygadio-Monikowska E., *ľukowska Z., Lafont U.* Study of ageing effects in polymer-in-salt electrolytes based on poly(acrylonitrileco-butyl acrylate) and lithium salts. Electrochim. Acta, 2015, **169**: 61–72.

25. *Mindemark J., Sun B., Turmo E., Brandell D.* Highperformance solid polymer electrolytes for lithium batteries operational at ambient temperature. J. Power Sources, 2015, **298**: 166–170.

26. Daigle J.-Ch., Asakawa Yu., Vijh A., Hovington P., Armand M., Zaghib K. Exceptionally stable polymer electrolyte for a lithium battery based on cross-linking by a residue-free process. J. Power Sources, 2016, **332**: 213–221.

27. Matkovska L., Iurzhenko M., Mamunya Ye.,

Matkovska O., Demchenko V., Lebedev E., Boiteux G., Serghei A. Electrophysical behavior of ion-conductive organic-inorganic polymer system based on aliphatic epoxy resin and salt of lithium perchlorate. Nanoscale Res. Lett. 2014, **9**: 674.

28. *Kumar A., Sharma R., Das M. K., Gajbhiye P., Kar K. K.* Impacts of ceramic filler and the crystallite size of polymer matrix on the ionic transport properties of lithium triflate/poly (vinylidene fluoride-co-hexafluoropropene) based polymer electrolytes. Electrochim. Acta, 2016, **215**: 1–11.

Надійшла до редакції ?? липня 2017 р.

Іонпровідні композити на основі аліфатичного і ароматичного епоксидних олігомерів та солі перхлорату літію

Л.К. Матковська^{1,2}, М.В. Юрженко², Є.П. Мамуня², О.К. Матковська², G. Boiteux¹, Є.В. Лебедєв²

¹Universite de Lyon, Universite Lyon 1, Ingenierie des Materiaux Polymeres UMR CNRS 5223, 15 Boulevard A. Latarjet, Villeurbanne Cedex, 69 622 France ²Інститут хімії високомолекулярних сполук НАН України 48, Харківське шосе, Київ, 02160, Україна

> Досліджено властивості полімерних композитів на основі епоксидного аліфатичного олігомеру – дигліцидилового ефіру поліетиленгліколю ДЕГ-1, ароматичної діан-епоксидної смоли ДЕР-331 та різного вмісту солі перхлорату літію. Структура і властивості композитів були охарактеризовані за допомогою ширококутового розсіювання рентгенівських променів, термогравіметричного аналізу, диференційної сканувальної калориметрії та широкосмугової діелектричної спектроскопії. Результати показали, що синтезовані композити на основі аліфатичного і ароматичного олігомерів та солі перхлорату літію є аморфними з величиною іонної провідності ~ $4 \cdot 10^4$ См/см за T=200 °C. Зі збільшенням концентрації солі спостерігається зростання температури склування синтезованих композитів, що свідчить про вплив перхлорату літію на їхню молекулярну структуру.

Ключові слова: аліфатичний і ароматичний олігомери, сіль перхлорату літію, структура, йонна провідність.

Ионопроводящие композиты на основе алифатического и ароматического эпоксидных олигомеров и соли перхлората лития

Л.К. Матковская^{1,2}, М.В. Юрженко², Е.П. Мамуня², О.К. Матковская², G. Boiteux¹, Е.В. Лебедев²

¹Universite de Lyon, Universite Lyon 1, Ingenierie des Materiaux Polymeres UMR CNRS 5223, IMP@LYON1, France ²Институт химии высокомолекулярных соединений НАН Украины 48, Харьковское шоссе, Киев, 02160, Украина

> Исследованы свойства полимерных композитов на основе эпоксидного алифатического олигомера – диглицидилового эфира полиэтиленгликоля ДЭГ-1, ароматической диан-эпоксидной смолы ДЭР-331 и различного содержания соли перхлората лития. Структура и свойства композитов были охарактеризованы с помощью широкоугловой дифракции рентгеновских лучей, термогравиметрического анализа, дифференциальной сканирующей калориметрии и иирокополосной диэлектрической спектроскопии. Результаты показали, что синтезированные композиты на основе алифатического и ароматического олигомеров и соли перхлората лития являются аморфными с величиной ионной проводимости ~4·10⁻⁴ См/см при T=200 °C. С увеличением концентрации соли наблюдается рост температуры стеклования синтезированных композитов, что свидетельствует о влиянии перхлората лития на их молекулярную структуру.

Ключевые слова: алифатический и ароматический олигомеры, соль перхлората лития, структура, ионная проводимость.